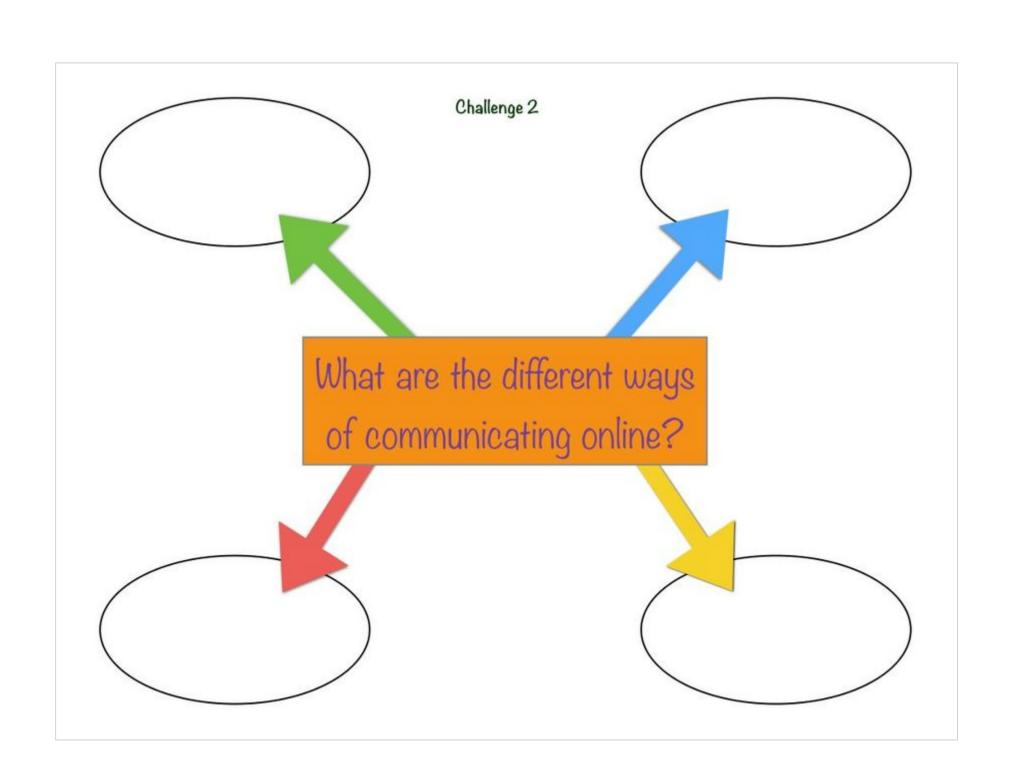
Challenge !

My Online Life

Name Date

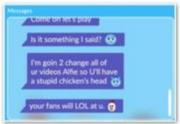


SELF IMAGE AND IDENTITY





Q.1 Can you trust everyone who you talk to online?

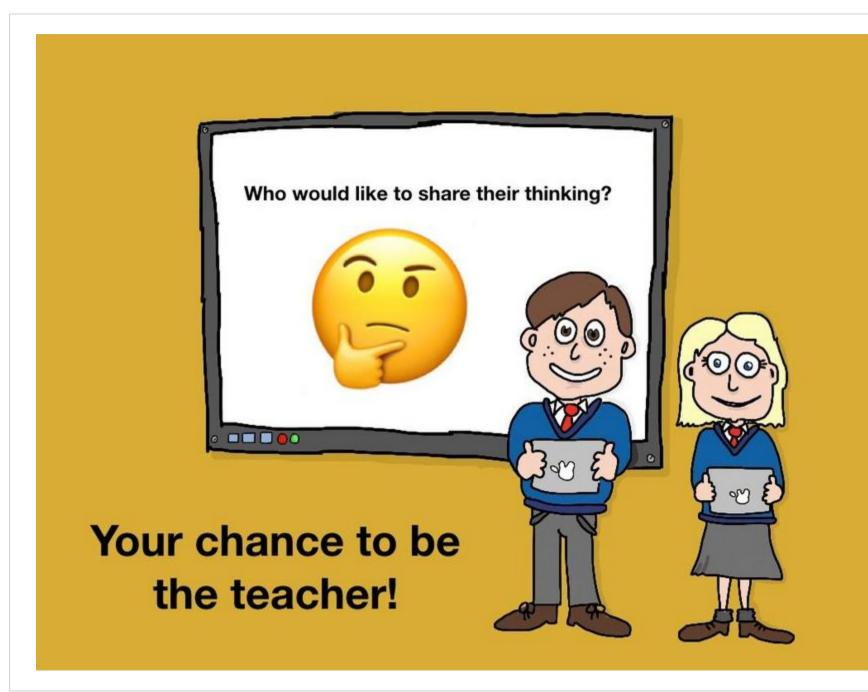


Q.2 Why was Alfie upset with Sam for this comment?



Q.3 What was the mistake that the band made when they posted their video online?

Q.4 If you play with someone regularly online and they start to say nasty things to you do you have to carry on playing with them?



Computing Vocabulary

Today's word is...

Do you understand the language of technology?

identity



Explain meaning / Definition:

Use in a sentence:

(add photos, video, drawings and audio too, if you feel it will improve the page)

Self Assessment

(DL) I can explain how my online identity can be different to the identity I present in real life.

(DL) Knowing this, I can describe the right decisions about how I interact with others and how others perceive me.

(DL) I can explain that others online can pretend to be me or other people, including my friends.

(DL) I can suggest reasons why they might do this.








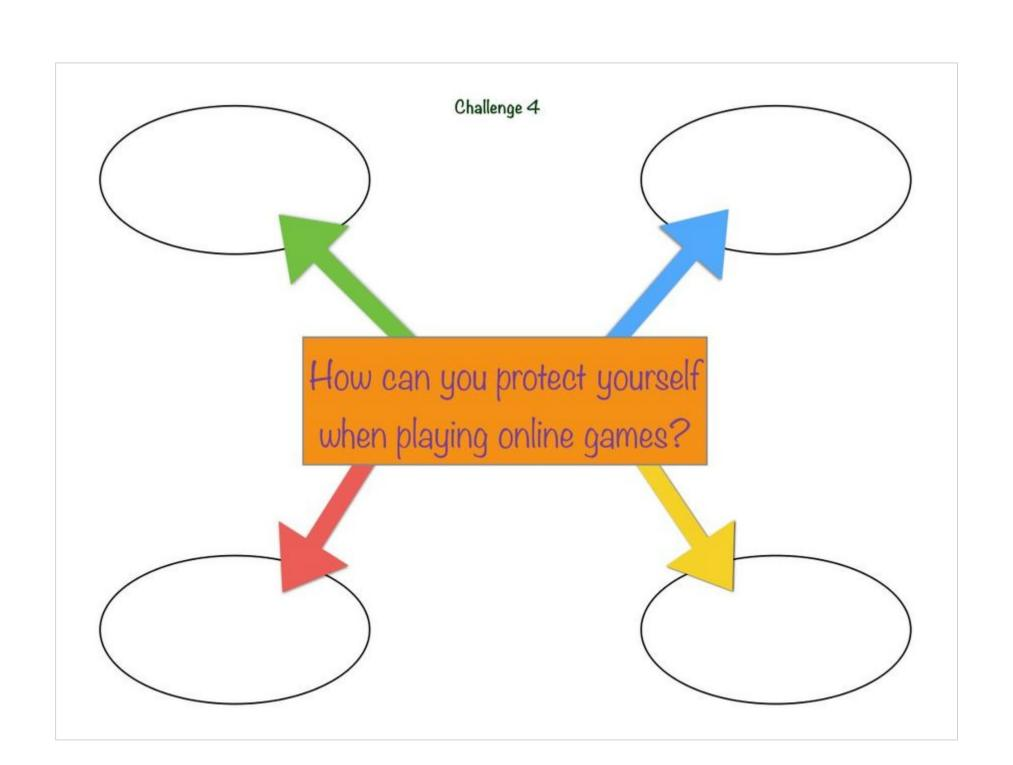
Use the pen tool to circle the emoji that reflects your understanding of today's lesson.

Use the add sound tool if you have any other comments you would like to make.





ONLINE REPUTATION





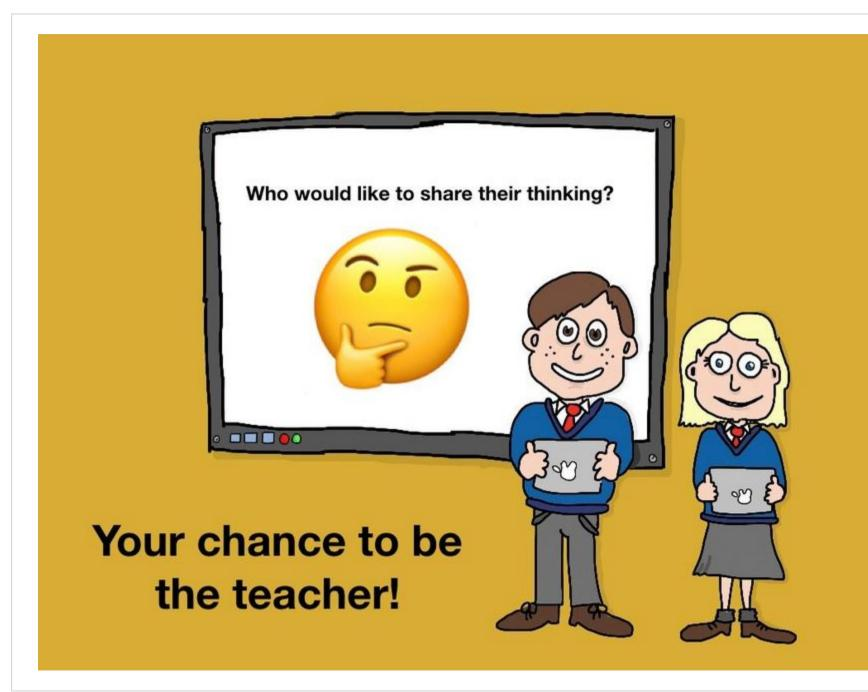
Q.1 Which post from Sam upset the Popcorns Wizards?

Q.2 What did Megan do in response to Sam posting the baby picture?



Q.3 What would you do if someone posted an embarrassing picture of you online?

Q.4 When playing your favourite online game, another user calls you a nasty name. What would you do? Would you call them a nasty name back?



Computing Vocabulary Do you understand the Today's word is... language of technology? Information Use in a sentence: Explain meaning / Definition:

(add photos, video, drawings and audio too, if you feel it will improve the page)

Self Assessment

(DL) I can describe how others can find out information by looking online.
 (DL) I can explain ways that some of the information about me online could have been created, copied or shared by others.








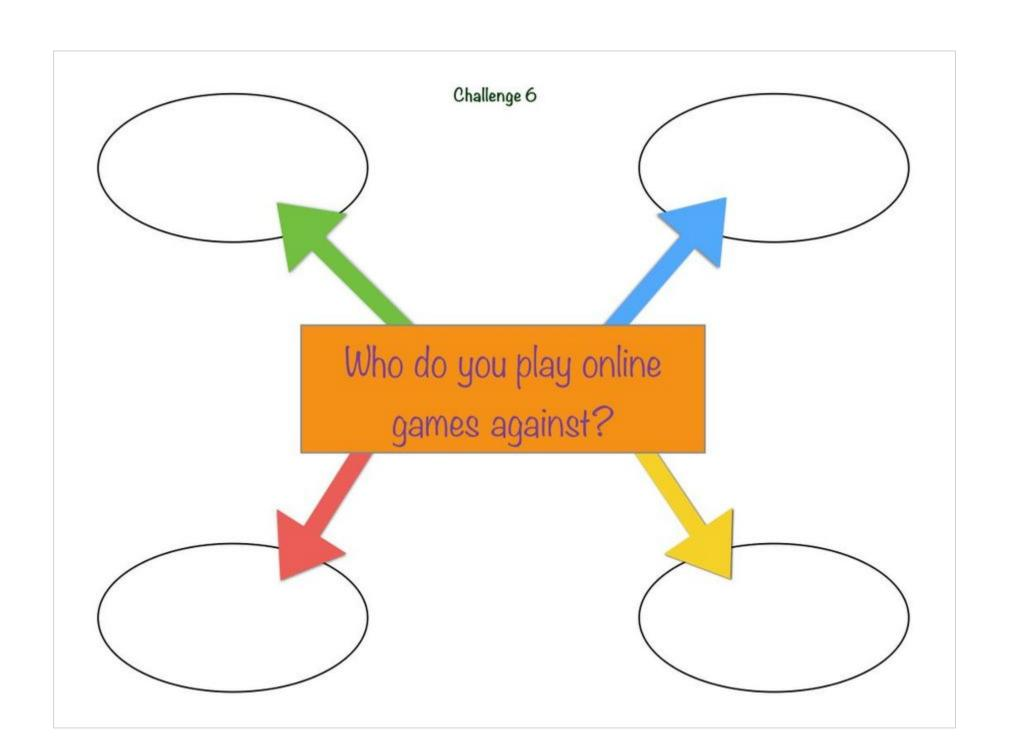
Use the pen tool to circle the emoji that reflects your understanding of today's lesson.

Use the add sound tool if you have any other comments you would like to make.





ONLINE RELATIONSHIPS

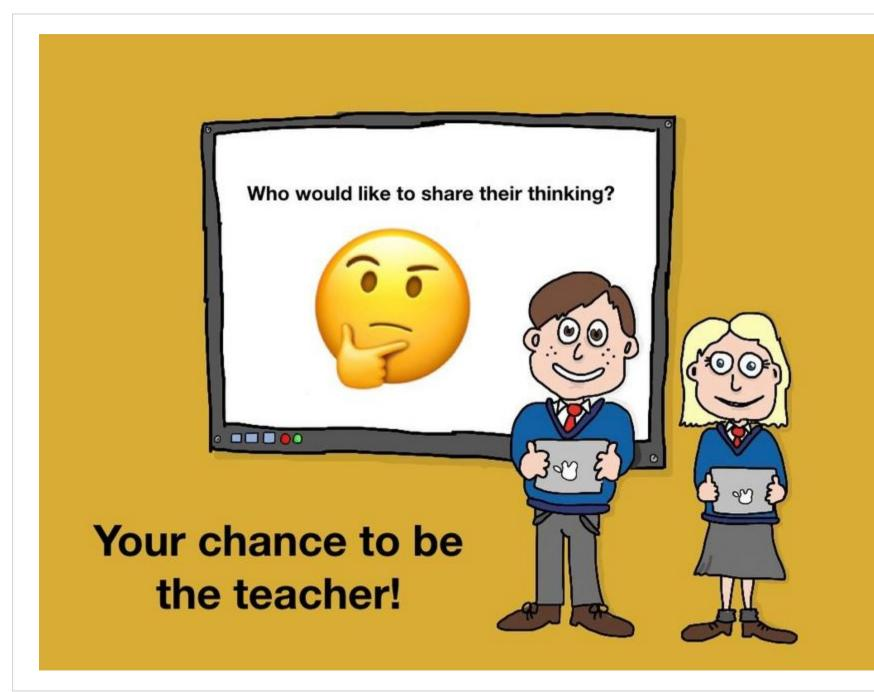




Q.1	Would you trust someone who
said	they were a friend of a friend of
your	s?

Q.2 How can you have fun online and stay safe? (give 3 tips)

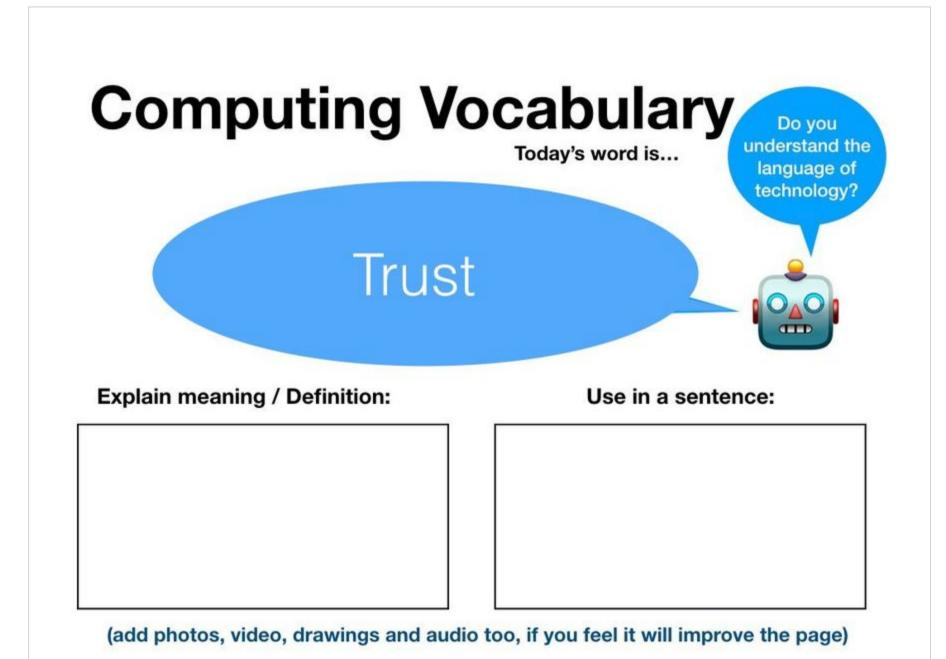
Q.3 Why is it important that everyone is nice to each other online?







Visit the Band Runner site from the link below and play the game. https://www.thinkuknow.co.uk/8 10/



Self Assessment

(DL) I can describe strategies for safe and fun experiences in a range of online social environments.

(DL) I can give examples of how to be respectful to others online.







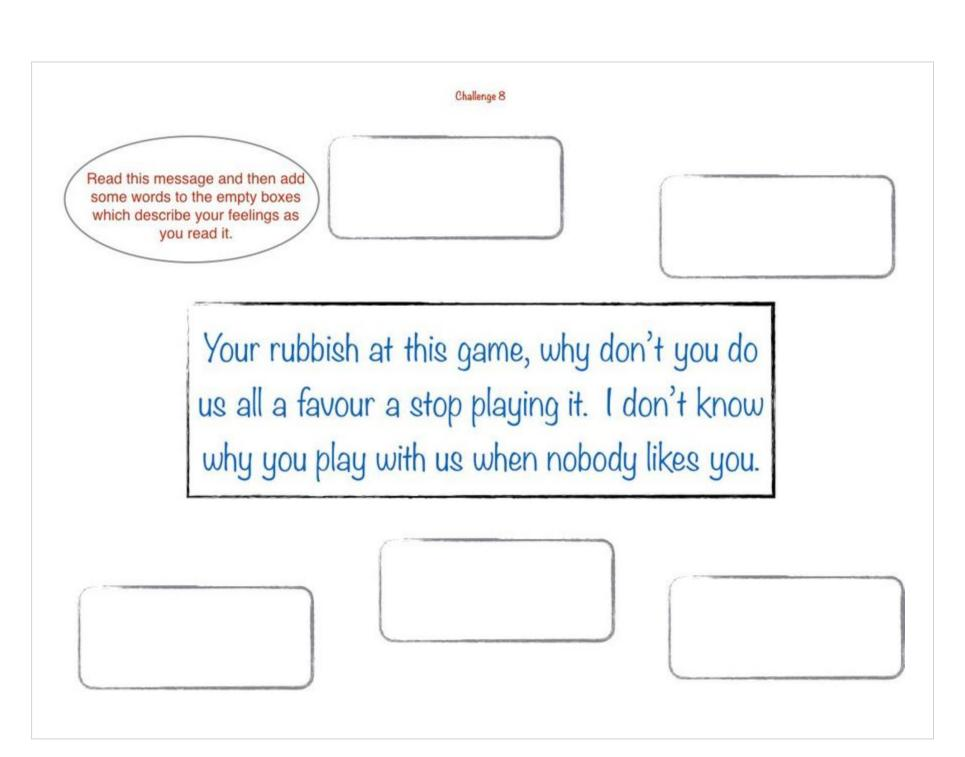
Use the pen tool to circle the emoji that reflects your understanding of today's lesson.

Use the add sound tool if you have any other comments you would like to make.






ONLINE BULLYING







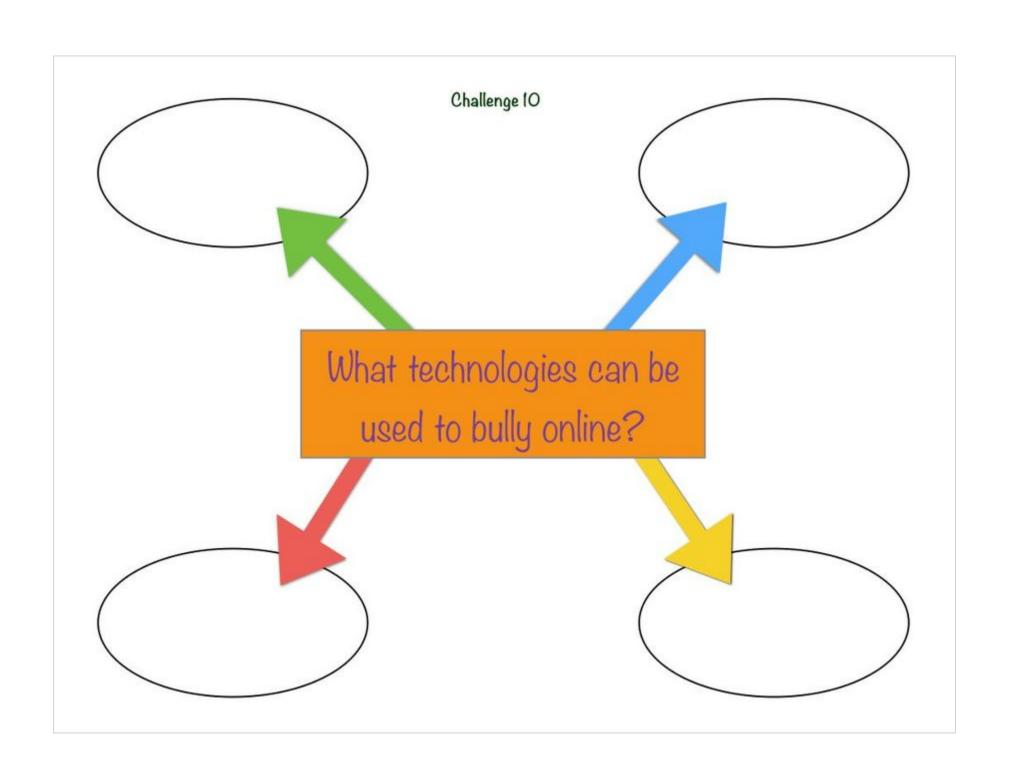
Your rubbish at this game, why don't you do all of us a favour a stop playing it. I don't know why you play it nobody even likes you.



What would you do if the nasty message you have just read had been sent by one of your friends Ben, to another of your friends, Ella?

Would you be worried that if you told someone about the message Ben would be nasty to you?

One way you could be supportive to Ella is to send her a supportive private message. In the box below write a message you could send to her to make her feel better.





Self Assessment

(DL) I can identify some online technologies where bullying might take place.

I can describe ways people can be bullied through a range of media (e.g. image, video, text, chat).

(DL) I can explain why I need to think carefully about how content I post might affect others, their feelings and how it may affect how others fell about them (their reputation).








Use the pen tool to circle the emoji that reflects your understanding of today's lesson.

Use the add sound tool if you have any other comments you would like to make.



How do you interpret online information and what does it mean for your own online profiles?



MANAGING ONLINE INFORMATION

Challenge !!

THE TOMATO SPIDER

Your task today is to explore the TomatoSpider. Use the site below to find three facts out about this wonderful insect.

http://webfronter.com/rbkc/tomatospider/

Fact 1			
Fact 2			
Fact 3			

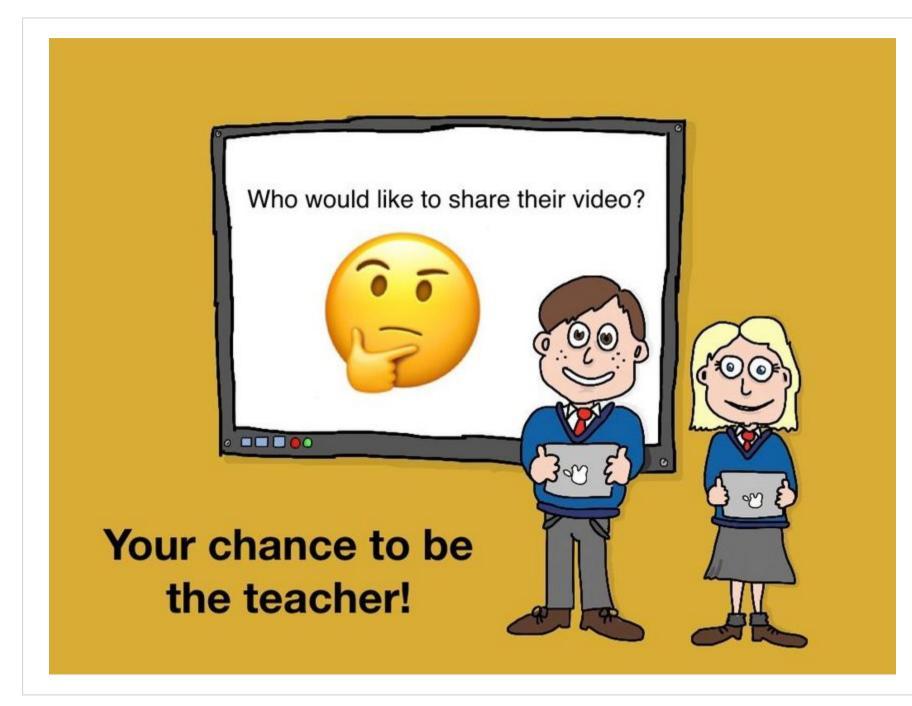
Challenge 12

THE TOMATO SPIDER

Now open up Google and do a search for a Tomato Spider. Are you able to find any more information out about the Tomato Spider?

Yes / No (please circle)

hy do you think you c	ould not find anymore information out about the	e Tomato Spider?
you believe everyth	ng you read on the internet?	
you bollovo ovolyali	ig you roug on the internet.	



Computing Vocabulary Do you understand the Today's word is... language of technology? Profile Use in a sentence: Explain meaning / Definition:

(add photos, video, drawings and audio too, if you feel it will improve the page)

Did you get it?

Self Assessment

- (DL) I can analyse information and differentiate between opinions, beliefs and facts. I understand what criteria have to be met before something is a fact.
- (DL) I can describe how I can search for information within a wide group of technologies (e.g. social media, image sites, video sites).
- (DL) I can describe some of the methods used to encourage people to buy things online (e.g. advertising offers, in app purchases, pop ups) and can recognise some of these when they appear online.
 - (DL) I can explain that some people I meet online (e.g. through social media) may be computer programmes pretending to be real people.
 - (DL) I can explain why lots of people sharing the same opinions or beliefs does not make those opinions true.







Use the pen tool to circle the emoji that reflects your understanding of today's lesson.

Use the add sound tool if you have any other comments you would like to make.





HEALTH, WELLBEING AND LIFESTYLE


Challenge 13

DO YOU GET DISTRACTED?

Do you take a regular break from technology?

How can you limit the amount of time you use technology for?

You have 30 minutes until you have to leave for school so you decide to play your favourite game. How would you make sure that you only play for 30 minutes?



Computing Vocabulary

Today's word is...

Do you understand the language of technology?

Distract



Explain meaning / Definition:

Use in a sentence:

(add photos, video, drawings and audio too, if you feel it will improve the page)

Self Assessment

(DL)I can explain how using technology can distract me from other things I might do or should be doing.

(DL) I can identify times or situations when I might need to limit the amount of time I use technology.

(DL) I can suggest strategies to help me limit this time.







Use the pen tool to circle the emoji that reflects your understanding of today's lesson.

Use the add sound tool if you have any other comments you would like to make.





PRIVACY AND SECURITY

Challenge 14

PASSWORDS, P@SSWORDS#

Circle all of the strong passwords on this page.

123456

mypetsname

966e490

Gr@ndOldT3@m

password

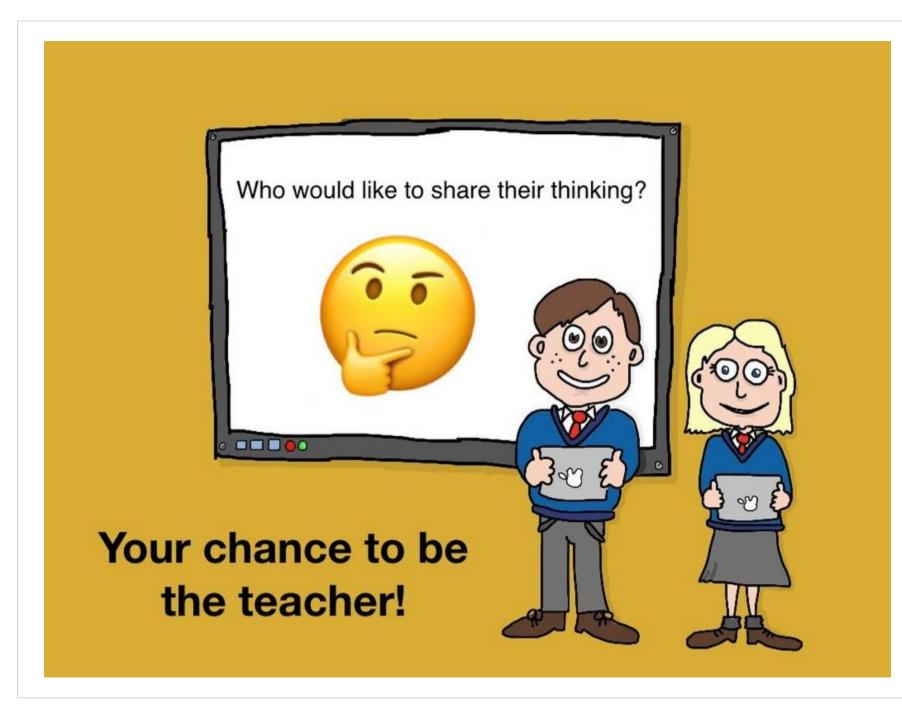
ScHOO!

chocolate

L3@rnIng

W@t3rM3lOn

myname



Computing Vocabulary

Today's word is...

Do you understand the language of technology?

Private



Explain meaning / Definition:

Use in a sentence:

(add photos, video, drawings and audio too, if you feel it will improve the page)

Did you get it?

Self Assessment

(DL) I can explain what a strong password is.

(DL) I can describe strategies for keeping my personal information private, depending on context.

(DL) I can explain that others online can pretend to be me or other people, including my friends.

(DL) I can suggest reasons why they might do this.

(DL) I can explain how internet use can be monitored.








Use the pen tool to circle the emoji that reflects your understanding of today's lesson.

Use the add sound tool if you have any other comments you would like to make.





COPYRIGHT AND OWNERSHIP

Computing Vocabulary

Today's word is...

Do you understand the language of technology?

Copyright



Explain meaning / Definition:

Use in a sentence:

(add photos, video, drawings and audio too, if you feel it will improve the page)

Self Assessment

(DL) When searching on the internet for content to use, I can explain why I need to consider who owns it and whether I have the right to reuse it.

(DL) I can give some simple examples.







Use the pen tool to circle the emoji that reflects your understanding of today's lesson.

Use the add sound tool if you have any other comments you would like to make.

